

TECHNICAL SPECIFICATIONS

SW1206

120 VAC Series 600W True Sine Wave Inverter



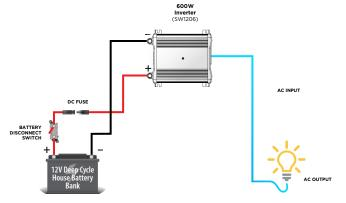
Product features

- True sine wave output for sensitive electronics.
- Low battery shutdown prevents total batter discharge.
- Built in LED display for battery status and load measurement.
- GFCI outlets for safe operation.
- USB port for charging USB devices.
- Compact size for easy storage.
- Silent operation.

Product dimensions

Width: 6.8", Length: 9.2", Height: 3.5" (173mm x 233mm x 89mm) Base width: 175mm

System diagram



Available output socket



USA / CAN

Specifications subject to change without notice.

KISAE Power Inverter



SW1206

120 VAC Series 600W True Sine Wave Inverter

Power (Continuous)	600W	
Power (Peak)	1200W	
Voltage/Frequency	120VAC / 60 Hz	
Current	3.3A	
Waveform	True Sinewave (<3% THD)	
Peak Efficiency	89%	
AC Receptacle	NEMA 5-15 (GFCI)	

DC (Out	tput
------	-----	------

5V USB 2.1A

DC Input

Voltage (nominal)	12.5Vdc
Operation Range	10.5 - 15.5Vdc
Inverter Standby Current (no load)	<0.8A
Current (full load)	38A

Protection

Protection	
Input Undervoltage Warning	11.2Vdc
Input Undervoltage Shutdown	10.5Vdc
Input Undervoltage Recovery	11.8Vdc
Input Overvoltage Shutdown	15.5Vdc
Output Power Warning	Not Applicable
Output Power Shutdown	Yes
Output Short Circuit	Yes
Temperature Warning	Not Applicable
Temperature Shutdown	Yes

Display Panel

2 10 p 1 u 1 u 1 u 1		
LED Indicator	Power, Fault	
LED Digital Display	Not Applicable	
Remote Port	Not Applicable	
Remote Panel	Not Applicable	
Ignition Start	Use Ignition Start Port	

Operating Temperature

Storage Range	-40° to 70° C (-40° to 158° F)
Operating Range	-20° to 60° C (-4° to 140° F) derated linearly from 40° to 60° C (104° to 140° F)

Regulatory Compliance

Markings	cETLus
Conformance	UL & CSA Standards (UL458/CSA C22.2 No. 107.2-01)
FMI/FMC	ECC Part 15 Class B

Available output socket



USA / CAN (GFCI and Breaker Protected)

Accessories (optional)

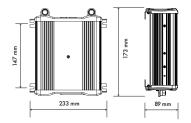
Remote ON/OFF switch	RM1201-00
Ignition Start Cable	ISO1

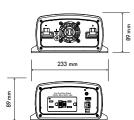
Enclosure

Dimensions (W x L x H)	9.2" × 5.2" × 3.5" (233mm x 175mm x 89mm)
Net Weight	6.0 lbs. / 2.1 Kg
Accessory	Not Applicable

Schematic Drawings

TOP VIEW SIDE VIEW





PLAN VIEW

Standard warranty

1 year warranty



This product carries a cETLus safety certification which complies with the Regulatory safety standards for North America.

All specifications subject to change without notice.

Copyright © 2019 Kisae Technology Inc. All Rights Reserved under UCC 1–207 / 1–308 without prejudice.

To learn more about this and other fine Kisae products please contact:

info@kisaetechnology.com

kisaepower.com

kisaepowei.com

Distributor:

¹Tested to E9-09