

### **TECHNICAL SPECIFICATIONS**





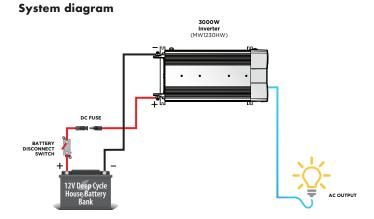
#### **Product features**

- Modified sine wave output for economical power.
- Low battery shutdown prevents total batter discharge.
- Built in LED display for battery status and load measurement.
- GFCI outlets for safe operation.
- USB port for charging USB devices.
- Compact size for easy storage.
- Silent operation.

### **Product dimensions**

Length: 19.2", Width: 9", Height: 4.5" (488mm x 229mm x 114mm)

Specifications subject to change without notice.



Available outputs



USA / CAN (GFCI and Breaker Protected) HARDWIRE

kisaepower.com

# **KISAE** Power Inverter



## **MW1230HW**

Input Undervoltage Shutdown Input Undervoltage Recovery

Input Overvoltage Shutdown

Output Power Warning

Output Short Circuit

Temperature Warning

Display Panel

LED Digital Display

**Operating Temperature** 

Remote Port

Remote Panel

Ignition Start

Storage Range

Operating Range

Temperature Shutdown

Output Power Shutdown

### 120 VAC Series 3000W Modified Sine Wave Inverter

AC Output	
Power (Continuous)	3000W
Power (Peak)	6000W
Voltage/Frequency	120VAC / 60 Hz
Current	25.0A
Waveform	Modifed Sinewave (<3% THD)
Peak Efficiency	90%
AC Receptacle	NEMA 5-20 - GFCI
DC Output	
5V USB	2.1A
DC Input	
Voltage (nominal)	12.5Vdc
Operation Range	10.5 - 15.5Vdc
Inverter Standby Current (no load)	1.2A
Current (full load)	290A
Protection	
Input Undervoltage Warning	11.2Vdc

10.5Vdc

11.8Vdc

15.5Vdc

Warning Code

Shutdown Code

Shutdown Code

Warning Code

Status

Yes (RJ12)

Shutdown Code

Input Voltage, Output Power

Optional ( for ON/OFF use )

-40° to 70° C (-40° to 158° F)

-20° to 60° C (-4° to 140° F) derated linearly from 40° to 60° C (104° to 140° F)

Use Ignition Start Port

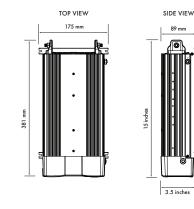
Regulatory complic	lice
Markings	cETLus
Conformance	UL & CSA Standards (UL458/CSA C22.2 No. 107.2-0
EMI/EMC	FCC Part 15 Class B
Available Outputs	
(GFCI	USA / CAN HARDWIRE and Breaker Protected)
Accessories (option	31)
Remote ON/OFF switch	RM1201-00
Ignition Start Cable	ISO1

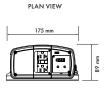
### Enclosure Dimensions (L x W

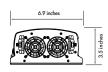
Dimensions (L x W x H)	19.2" x 9" x 4.5" (488mm x 229mm x 114mm)
Net Weight	12.8 lbs. /5.82 Kg
Accessory	Not Applicable

### **Schematic Drawings**

**Regulatory** Compliance







### Standard warranty

All specifications subject to change without notice. Copyright © 2022 Kisae Technology Inc. All Rights Reserved under UCC 1-308 without prejudice.

1 year warranty



This product carries a cETLus safety certification which complies with the Regulatory safety standards for North America.

To learn more about this and other fine Kisae products please contact:

info@kisaetechnology.com

Distributor: